

Product Catalogue

Leading supplier of scaffolding access equipment and producer of BSI accredited scaffold boards









Scaffold Boards

⊖ Scaffold Tube

Scaffold Fittings

System Scaffolding

Access Equipment

Civil Equipment



0330 088 1103 | hello@caspiangroup.co.uk

www.caspiangroup.co.uk

Over 40 years ago, when Bob Tyler decided to branch out into providing scaffolding and access equipment, he knew he had developed a business that was destined to thrive

British Ingenuity

Bob's is a true story of British ingenuity and entrepreneurship, his business was soon providing services across the Middle East, whilst building a successful headquarters in the industrial seaport of Grimsby.

With Bob's success came swift expansion and the business became known as Caspian, in recognition of the sea that many of the countries he supplied to overlooked.

The dissolution of the USSR in 1991 brought further opportunities, with countries such as Kurdistan and Kazakhstan seeking to develop their infrastructures, resulting in business links that remain to this very day.

With established Scunthorpe depots, serving customers of the United Kingdom, Caspian continues to seek new horizons and opportunities to provide essential services to an industry it knows so well.

Although still very much involved in the business in 2003 Bob decided to take more of a back seat role within the Company and Neil Garrison was appointed Managing Director of Caspian Access and Plant Hire Ltd.

As recently as 2017, Neil saw the potential to invest in the production of scaffolding boards, by acquiring operation facilities and retaining experienced personnel from Marley Eternit (formerly the UK's leading scaffolding board producer John Brash & Co Ltd).



To facilitate such a bold expansion, new larger premises were required, resulting in the opening of Caspian House, a bespoke manufacturing base.

Another important development has been the successful awarding of PEFC Chain of Custody accreditation in 2018, highlighting Caspian's commitment to environmental responsibility in relation to this new site. With a forward-thinking philosophy and wise business acumen, alongside steady and considered expansion, Caspian has become not only one of the most competitive providers of scaffolding, tools and accessories to the building industry, but with decades of experience it has a respected and trusted global name.

The business has come a long way since Bob Tyler first identified a gap in the market he knew he could address. Now known internationally as Caspian Group Ltd, a name to match the future ambitions of the company, we look forward to working with all our long-standing and future customers, as together we help to build a better world.













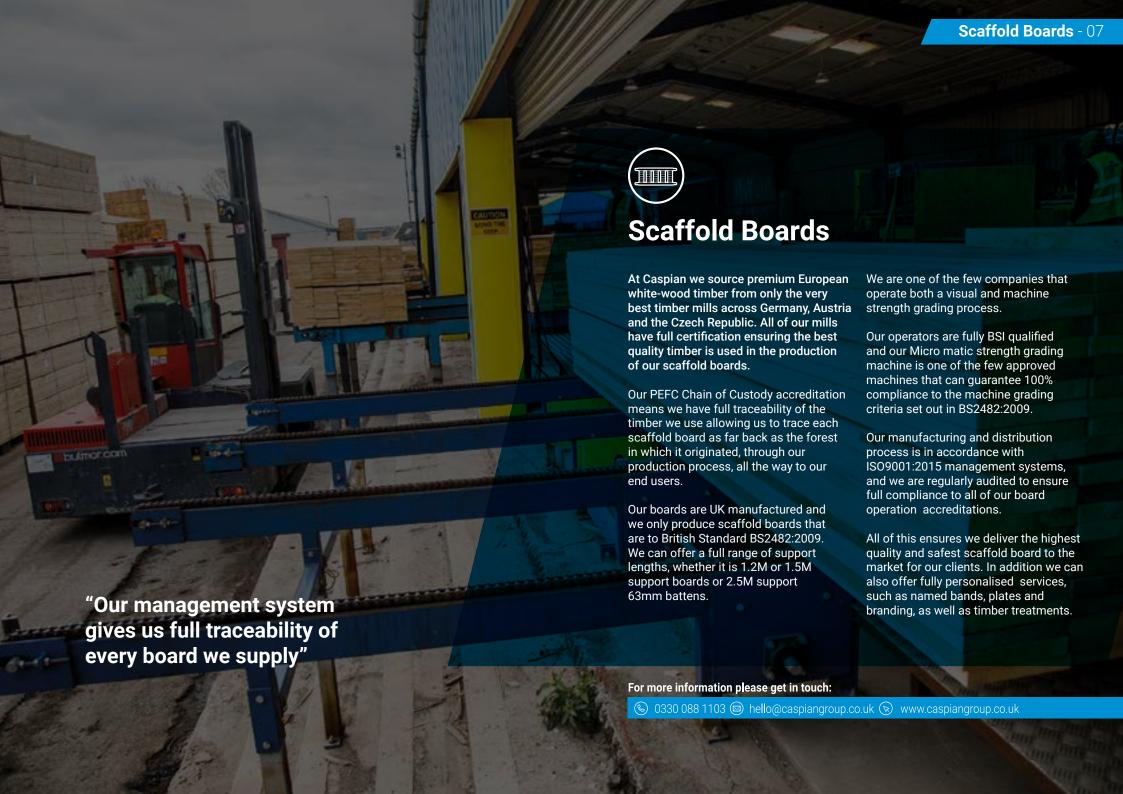






Contents:

History	Page: 02
Accreditations & Associations	Page: 03
Scaffold Boards	Page: 07
Scaffold Tube	Page: 11
Scaffold Fittings	Page: 13
Ancillaries	Page: 23
Storage Bins & Stillage's	Page: 31
Debri Netting, Brickguards & Rubbish Chutes	Page: 33
Loading Bay Gates (LBG), Scaff Steps & Stair Treads	Page: 37
Adjustable Steel Props & Push/Pull Props	Page: 41
U Head & Trench Struts	Page: 45
Adjustable Steel Trestles	Page: 49
Steel Ladders	Page: 51
Aluminium Ladders & Stagings	Page: 55
Readyfix Transoms & Board Bearers	Page: 61
Aluminium & Steel Beams	Page: 65
Fencing & Hoarding	Page: 69
AFIXFast System Scaffolding	Page: 73
K-Lock System Scaffolding	Page: 79
K-Stage System Scaffolding	Page: 83
Universal Stair Tower	Page: 85
Export	Page: 88
Conversion Charts	Page: 90



The UK's Leading Scaffold Board Producer

All of our scaffold boards are graded and manufactured in accordance with specifications laid down in BS2482:2009 under licence KM564923 and in accordance with Quality Assured System, Licensed BS EN ISO9001:2015

Embossed Endbands

All our scaffold board and batten endbands are embossed with the following information:

- Support span 1.2m, 1.5m or 2.5m
- BS Licence Number KM564923
- The British Standard Kitemark
- MG (machine graded)

Personalisation

Every customer's requirements are unique and we offer a range of personalisation services to accommodate this, including:

- Personalised endbands
- Plain or Personalised plating
- Branding
- Visually Graded

Treatments

Our boards can also be fire retardant treated with the following: Euroclass B which is equivalent to Class 0 BS476 The fire retardant treatments which are tested and compliant with European Standard EN 13501-1:2018

HC3 Preservative Treated (PEFC) – User class 3 Preservative treatment to European Standard BS EN 335-1 available on all Timber Boards and Battens.

Certification

Every Caspian produced scaffold board is marked with our BSI certification number giving our customers complete confidence in the quality of their scaffold board.



British Standards Institution

BS 2482:2009 Specification for timber scaffold boards.

BS2482 specifies requirements for Timber scaffold boards, +/- 25mm in length, 38mm thickness +/- 2mm, 225mm Width +/- 5mm

Timber Battens, +/- 25mm in length, 63mm thickness +/- 3mm, 225m Width +/- 5mm.

It covers board sizing, board construction, and timber quality and grading, for which it specifies:

- a) Two grades for 38 mm thick scaffold boards, as follows:
- 1) 1.2 m support centre a grade that is suitable for support at centres up to 1.2 m, which may be selected by visual or machine strength grading
- 2) 1.5 m support centre a grade that is suitable for support at centres up to 1.5 m, which may only be selected by machine strength grading.
- b) A single grade for 63 mm thick scaffold batton that is suitable for support at centres up to 2.5 m, which may be selected by visual or machine strength grading.



Timber scaffold boards BS2482:2009 (PEFC)

Available in 1.2M or 1.5M Support

Code:	Description:	Depth:	Width:	Weight:
ASB13PB2S	13FT / 3.9M Timber Scaffold Board	38mm	225mm	19kg
ASB10PB2S	10FT / 3.0M Timber Scaffold Board	38mm	225mm	14.6kg
ASB8PB2S	8FT / 2.4M Timber Scaffold Board	38mm	225mm	11.7kg
ASB6PB2S	6FT / 1.8M Timber Scaffold Board	38mm	225mm	8.8kg
ASB5PB2S	5FT / 1.5M Timber Scaffold Board	38mm	225mm	7.3kg
ASB4PB2S	4FT / 1.2M Timber Scaffold Board	38mm	225mm	5.8kg

Fire Retardant Timber Scaffold Boards BS2482:2009 (PEFC)

Available in 1.2M or 1.5M Support Specified to Class 0 to BS476 Parts 6 and 7. Euroclass B BS EN13501:2018

Code:	Description:	Depth:	Width:	Weight:
FRTSB132S	13FT / 3.9M Timber Scaffold Board – FR Treated to Euroclass B	38mm	225mm	19kg
FRTSB102S	10FT / 3.0M Timber Scaffold Board – FR Treated to Euroclass B	38mm	225mm	14.6kg
FRTSB82S	8FT / 2.4M Timber Scaffold Board - FR Treated to Euroclass B	38mm	225mm	11.7kg
FRTSB62S	6FT / 1.8M Timber Scaffold Board – FR Treated to Euroclass B	38mm	225mm	8.8kg
FRTSB52S	5FT / 1.5M Timber Scaffold Board - FR Treated to Euroclass B	38mm	225mm	7.3kg
FRTSB42S	4FT / 1.2M Timber Scaffold Board – FR Treated to Euroclass B	38mm	225mm	5.8kg



Premium European Whitewood



Tried & Tested



Chain of Custody accreditation

The UK's Leading Scaffold Board Producer

Cuplok Timber Battens BS2482:2009 (PEFC)

Code:	Description:	Depth:	Width:	Weight:
CUP13TB	4FT / 1.250M Timber Cuplok Batten	63mm	225mm	10.6kg
CUP2TB	6FT / 1.750M Timber Cuplok Batten	63mm	225mm	14.9kg
CUP25TB	8FT / 2.450M Timber Cuplok Batten	63mm	225mm	20.8kg

Cuplok Steel Battens BS EN 12811-1

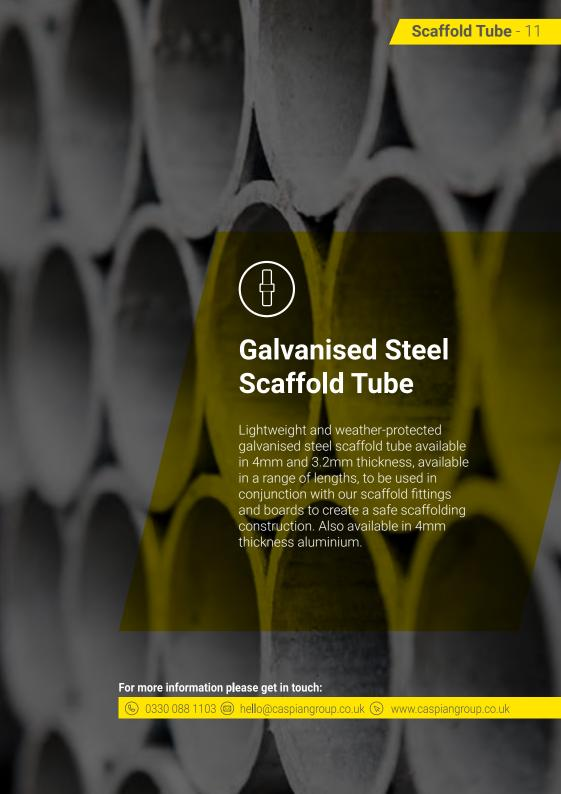
Code:	Description:	Depth:	Width:	Weight:
CUP13TB	4FT / 1.250M Steel Cuplok Batten	63mm	225mm	7.8kg
CUP25TB	6FT / 1.750M Steel Cuplok Batten	63mm	225mm	9.6kg
CUP2TB	8FT / 2.450M Steel Cuplok Batten	63mm	225mm	15.24kg

Kwikstage Timber Battens BS2482:2009 (PEFC)

Code:	Description:	Depth:	Width:	Weight:
KWK4TBA	4FT / 1.250M Timber Kwikstage Batten	63mm	225mm	10.6kg
KWK6TBA	6FT / 1.805M Timber Kwikstage Batten	63mm	225mm	15.3kg
KWK8TBA	8FT / 2.416M Timber Kwikstage Batten	63mm	225mm	20.5kg

Kwikstage Steel Battens BS EN 12811-1

Code:	Description:	Depth:	Width:	Weight:
KWK4TBA	4FT / 1.250M Timber Kwikstage Batten	63mm	225mm	8.85kg
KWK6TBA	6FT / 1.805M Timber Kwikstage Batten	63mm	225mm	12.5kg
KWK8TBA	8FT / 2.416M Timber Kwikstage Batten	63mm	225mm	15.07kg



Leading Scaffold Tube Supplier



Galvanised Steel Scaffold Tube 48.3mm outside diameter, 4mm wall thickness, conforming to BS EN39:2001

Code:	Length:	Weight:
GT21S	21FT / 6.4M	28kg
GT16S	16FT / 4.8M	20.9kg
GT13S	13FT / 3.9M	17.0kg
GT10S	10FT / 3.0M	13.1kg
GT8S	8FT / 2.4M	10.5kg
GT6S	6FT / 1.8M	7.9kg
GT5S	5FT / 1.5M	6.5kg

Non-standard length can be cut to size on request.

Galvanised Steel Scaffold Tube, 48.3mm outside diameter, 3.2mm HY wall thickness, conforming to EN10219

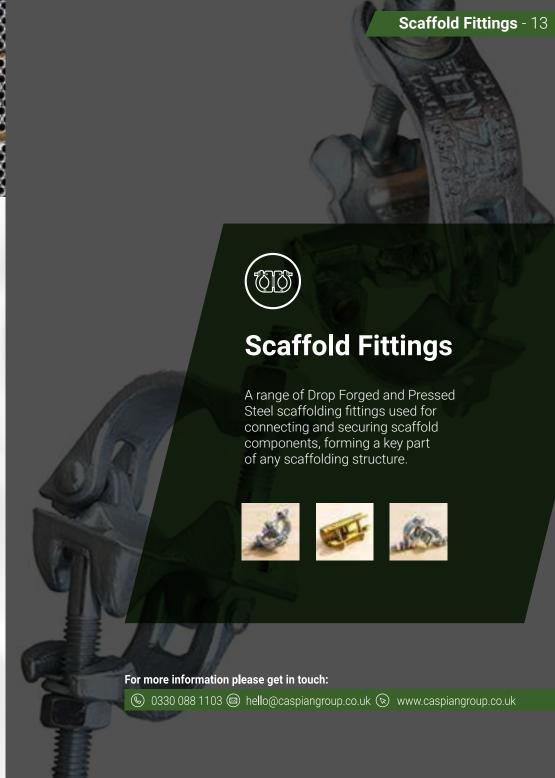
Code:	Length:	Weight:
GT21/3.2MMS	21FT / 6.4M	22.68kg
GT16/3.2MMS	16FT / 4.8M	17.28kg
GT13/3.2MMS	13FT / 3.9M	14.04kg
GT10/3.2MMS	10FT / 3.0M	10.80kg
GT8/3.2MMS	8FT / 2.4M	8.64kg
GT6/3.2MMS	6FT / 1.8M	6.48kg
GT5/3.2MMS	5FT / 1.5M	5.40kg

Non-standard length can be cut to size on request.

Aluminium Scaffold Tube, 48.3mm outside diameter, 4mm wall thickness, conforming to BS1139 / 6092 T6

Standard industry lengths supplied:

Code:	Length:	Weight:
AT20S	20FT / 6.0M	9.9kg



Leading Scaffold Fittings Supplier

We currently offer a wide range of scaffold fittings in Drop Forged and Pressed Steel, both of which are manufactured to the highest quality, conforming to the relevant British and European Standards.







Drop Forged Fittings

Description:	Also known as:	British / European Standard:	Weight:
Double Coupler	Right Angle, 90 Degree, Fixed	EN74 Class B EN74 Class 1B	0.95kg
Swivel Coupler		EN74-1 Class A	1.05kg
Single Coupler	Half Laps, Putlogs, Wraps, Wrapover	BS1139-2.2	0.7kg
Girder Coupler	SK's, Gravlok	AS1576	1.35kg
Swivel Girder Coupler	Swivel Gravlok	AS1576	1.50kg

Pressed Steel Fittings

Description:	Also known as:	British / European Standard:	Weight:
Double Coupler	Right Angle, 90 Degree, Fixed	EN74 Class A EN74 Class B	0.90kg
Swivel Coupler		EN74 Class A	1.0kg
Single Coupler	Half Laps, Putlogs, Wraps, Wrapover	BS1139-2.2	0.65kg
Sleeve Coupler		EN74 Class B EN74 Class 1B	1.0kg
Joint Pin	Spigot	BS1139	0.75







Half Swivel Couplers

Description:	British / European Standard:	Weight:
DF Half Swivel Zinc Plated with hole	EN74 Class A	0.8kg
DF Half Swivel Zinc Plated no hole	EN74 Class A	0.8kg
DF Half Swivel Self Colour with hole	EN74 Class A	0.8kg
DF Half Swivel Self Colour no hole	EN74 Class A	0.8kg
PS Half Swivel plated with hole	EN74 Class A	0.5kg
PS Half Swivel plated no hole	EN74 Class A	0.5kg
PS Half Swivel Self Colour with hole	EN74 Class A	0.5kg
PS Half Swivel Self Colour no hole	EN74 Class A	0.5kg

Scaffold Fittings - 16



Accessory Fittings

Description:	Also known as:	British / European Standard:	Weight:
Board Retaining Coupler	BRC, Board Clamp	BS1139	0.56kg
Toeboard Clamp	Board Clamp	BS1139	0.47kg
Limpet Clamp	Board Clamp	BS1139	0.3kg
Toeboard Clip	Horse Shoe Type	BS1139	0.2kg
Roofing Coupler	Wrigley	BS1139	1.2kg
Spade End	Putlog Head	BS1139	0.49kg
Stair Tread Coupler		BS1139	1.54kg
Ladder Clamp Square Type		BS1139	0.89kg
Ladder Clamp Round Type		BS1139	0.76kg
Oyster Coupler		BS1139	0.9kg
Band for Band and Plate		EN74 Class A	1.3kg
Plate for Band and Plate		EN74 Class A	0.7kg
Fencing Coupler		BS1139	0.3kg
External Hook Tie		EN74	0.9kg
Internal Hook Tie		EN74	0.9kg
Burton No. 1			1.16kg

Prop Fittings

Description:	Also known as:	British / European Standard:	Weight:
Drop Forged Prop Double	48.3 x 63.5mm	EN74	2.0
Pressed Steel Prop Double	48.3 x 63.5mm 2" - 2.5"	EN74	0.96
Drop Forged Prop Swivel	48.3 x 63.5mm 2" - 2.5"	EN74	2.2
Pressed Steel Prop Swivel	48.3 x 63.5mm 2" - 2.5"	EN74	1.03

Here at Caspian we are proud distributors of the following specialised patented fittings.



KLAWZ is a new innovative 'Double on Double' scaffold fitting, that helps scaffolders to reduce the amount of tube required and erect scaffolding faster than traditional methods.

The unique engineering of KLAWZ allows scaffolding schemes to be designed with high load bearing for both ledgers and transoms. The patented spacing means the ledger and transom sit together easily, allowing the scaffold to be boarded out on a single level whilst maximising strength, removing the need for supplementary structural transoms.

KLAWZ is fully tested in accordance with BS EN74-1:2005. KLAWZ exceeded Class B requirements in all tests, with a slip load of over 30kN, more than double the requirement for a normal Class B fitting.





Pre-Fabricated Structural Transoms

- Features & Benefits

Puncheons (Deadmen): Klawz fittings align standards with pre-fabricated structural transom spacing, directly from the ledger. Beams suspended from pre-fabricated structural transoms can be secured to a standard with a single fitting, while maintaining perfect alignment.

Additional standards to distribute leg loads, adding loading bays or stair towers etc., can be achieved with a single fitting at any point in the build. Simplifies pre-fabricated structural transom scaffold by replacing the pre-fabricated structural transom.

Klawz is the first EN74-1 Class B fitting allowing the design of Double on Double scaffolding, also known as Tube on Tube. Klawz Spacing design results in the ledger and transom seating tube on tube allowing scaffold to be boarded out on a single level. The Klawz fitting eliminates the requirements for separate Aberdeen Structural Underslung) transoms. Transoms attached with Klawz fittings are suitable for tying a scaffold to a structure.

Special Fittings - 18 Special Fittings - 19



KLAWZ Parallel Fitting

The only parallel coupler in the UK tested to EN74-1 Class B loading requirements. Some of the fittings uses include:

- Forming short drop beam work in restricted areas
- Connecting secondary standards insuring true load transference
- Forming triangular and square beam gantries
- Allowing increased bay dimensions in designed applications



Code:	Description:	Weight:	Pallet Qty:	
KLAWZ	Klawz Double Coupler	1.4kg	900	
KLAWZ-P	Klawz Parallel Coupler	1.4kg	900	

Designed And EngineeredFor 21st Century Scaffolding









Ledger Tie

The Scotti Ledger Tie is designed to remove the need to install "Deadmen" where a standard is not available within 450mm of the end of the Toe Board CISRS training guidance).

Transom Tie

The Scotti Transom Tie is designed to act as both a standard Board Retaining Bracket and a Toe Board support for end and return Toe Boards.

Aberdeen Tie

The SScotti Aberdeen Tie is designed to act as both a standard Board Retaining Bracket and a Toe Board Support for end and return Toe Boards.

- Cost effective, easy to use and up to 95% labour saving
- Meets BS EN 12811-1 load requirements
- Allows simple compliance with CISRS training guidance on toe board support
- Patented Products
- Prevents damage to Toe Boards

Code:	Description:	Weight:
SCOTTLEDG	Scotti Ledger	1.3kg
SCOTTTRAN	Scotti Transom	1.13kg
SCOTTABER	Scotti Aberdeen	1.53kg



Tamer Toe Board Bracket

(Part of Safelinx Ltd – Inventor of the Safelinx board retainer).

Quite simply the Tamer eliminates the inherent gap from the working platform that occurs with the ReadyFix type of scaffolding.

Quite simply the Tamer eliminates the inherent gap from the working platform that occurs with the ReadyFix type of scaffolding.

This cost effective solution exceeds the requirements of BS EN 12811 for Toe Board installation by replacing the more normally used single coupler to secure the Toe Board. Its design allows the Toe Board to sit either directly onto the transom tube, or on top of the working platform boards without reduction of side loading capacity.



The unique way in which the Toe Board is held away from the standard has led to the adoption of the Tamer with various types of system scaffolding, as it allows traditional timber scaffold boards to be used as Toe Boards without fouling the ring or cup. When using scaffold boards to form the working platform on the above systems, the Tamer unifies the platform in a way that was unattainable previously.



Features & Benefits

- Secures Toe Boards vertically
- Fully compliant with BS EN 12811-1 in relation to toe board loading requirements.
- Compatible with pre-fabricated structural transoms, Cuplok and Ringlok system scaffolds.

Safety on working Platforms - Regulation 8(b) - Schedule 3 Part 1.5(b) A working platform shall possess a suitable surface and in particular, be so constructed that the surface of the working platform has no gap.

Code:	Description:	Weight:
TAMER	Tamer Toe Board Bracket	0.64KG

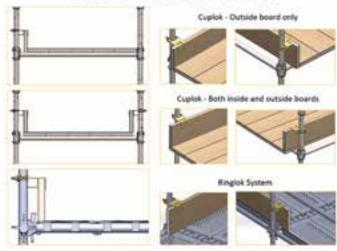
HSE Concerns on the gaps left between scaffold boards and toe boards have presented an age-old problem to the user of pre-fabricated transom and system scaffolding

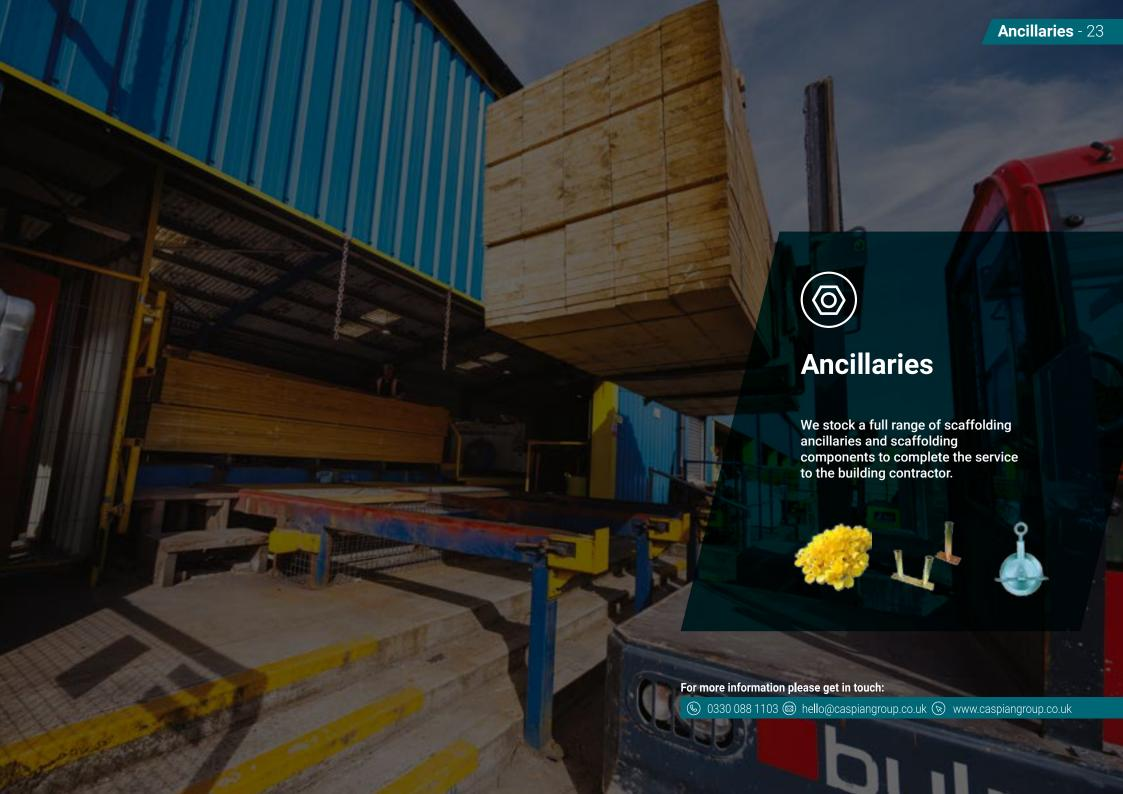
Traditional Methods

Typical pre-fabricated structural transom scaffold with an outside toe board



TAMER® in use with system scaffolding







Scaffold Sign Board Frames

Display your company sign with pride, in this lightweight steel frame. You have a choice of two sizes:

Small: 750mm x 500mm Large: 900mm x 600mm



Gin Wheel And Polypropylene Rope

With a self-lubricating pivot wheel and use with fall. It is secured by a drop forged eyebolt which fits over a conventional scaffold tube.

All of our Gin Wheels have a unique identification number, and a test certificate will be issued to you for each Gin Wheel you purchase.

- Safe Working Load: 250kg
- Tested to four times safe working load
- Unique Test Certificate supplied for each Gin Wheel purchased



Scaffold Castor Wheel

Braked Swivel Castor & Expander for 42.4mm / 48.3mm Tube

The expander allows it to fit our range of 42.4mm and 48.3mm tube and is tightened with a 17mm spanner or socket.





Tube Ties

Available as a single or a double, our Scaffolding Tube Ties are highly versatile and can be used in a multitude of applications. Most commonly, they are used in conjunction with double couplers and scaffold tube, providing a quick and easy way to create a secure handrail.

Built to last, they come zinc plated and gold passivated for maximum corrosion protection.



Wall Rings And Wall Anchor

M16 Scaffold Ring Tie is sometimes referred to as a lollipop or Hilti type scaffold tie. The ring tie is one of the original scaffold ties and all M16 Scaffold Ring Ties are made from heavy duty steel and used in conjunction with the M16 drop in anchor.



Spanners

We have a range of spanners available with both Hex and Bi-Hex heads. Poker handle and flat back handles are available.

- Podger Hammer
- Ratchet Spanner
- 7/16th Poker Handle Spanner
- Alloy Spanner
- 7/16th Flat back Handle
- Stabila Level
- Tape Measure



Belt Sets

Our belt sets come with a range of frogs. Double, single and triple. Along with a level and tape measure holder.



2 Point Harness and Lanyard Set

- Complies to EN 361 CE
- Back Dorsal Anchor Point
- Fully Adjustable to the upper, lower body and chest.
- Easy to put on and comfortable to wear.



LB100 2mtr Adjustable Restraint Lanyard EN354 EN358 CE

Includes x2 GFAZ011 Screw Lock Karabiner

- Steel Construction
- Zinc Plated



Tool Lanyard with Swivel Clip

Tool lanyard with anti-tangle rope and a swivel clip carabiner on each end for secure attachment. Also includes wire loop attachment for tools with drilled holes like our steel and aluminium spanners.



Fitting Thread Caps (Bag Qty 1000)

Protect both your employees and the general public with these highly visible scaffold fitting thread caps. They simply fit over the end of any standard scaffold fitting to help prevent injury from sharp edges.



Tube End Caps (Qty Bag Qty 250)

Protect both your employees and the general public with these highly visible scaffold tube end caps. They simply fit over the end of any standard scaffold tube.



Internal Plastic Cap

Octagonal in design, with no internal ribs.

When inserted into the tube, because of the unique octagonal design, this creates an air gap between each contact point, allowing for ventilation to prevent possible internal corrosion. Made of PE.



Tredda Plate

Highly durable and are used to prevent damage to the surface areas beneath them. To be used under Base Plates or Base Jacks.



Tube Protector Foam

Pavement Safety - Our high-vis yellow tube protector foam is used for both protecting scaffold tube, and protecting members of the public/workers from seriously injuring themselves. Lengths of foam are secured using cable ties.



Scaffolding Tags

Helps to prevent working at height hazards and efficiently manage inspection procedures.

A scafftag should be securely located at all legal access points, ie ladder access, and should remain on the scaffolding until dismantle. Scafftag meets the legal requirements.

Pack contains: 10 Holders - 20 Inserts & 2 Pens.



Safelinx

"Simple, Quick and Safe - Across the Board"

The revolutionary patented Safelinx board retainer has been designed to be the fastest, most cost effective method of board retention that is available to date.

Designed to keep your workforce safer by reducing tripping hazards, it is lighter and faster to work with than any previously approved retaining system.




- 4 Board (915mm)
- 5 board (1125mm)
- 6 Board (1400mm)









Storage Bins and Stillage's



Steel Bin

Designed for storing scaffold fittings, can also be used in conjunction with a 4 post pallet / stillage 50.0kg



Steel 4 Post Pallet / Stillage

Designed for storing system scaffolding. 29.5kg



U-Stacker

Designed to be used in pairs for transporting and storage of Scaffold Tube. Available in 3 sizes.



Code:	Size:	Capacity:	Weight:
U-Stacker1	Size 1	48 Tubes	4.0KG
U-Stacker2	Size 2	78 Tubes	5.0KG
U-Stacker3	Size 3	50 Scaffold Boards	7.0KG



Debri Netting, Brickguards and Rubbish Chutes

We supply debri netting that is a durable, heavy duty plastic, designed for use on scaffolding to protect pedestrians and traffic from falling debris. It allows air circulation and considerably reduces rain and wind penetration which improves the working environment for construction personnel.

For more information please get in touch:



🕲 0330 088 1103 🖾 hello@caspiangroup.co.uk 🕟 www.caspiangroup.co.uk



Debri Netting, Brickguards & Rubbish Chutes - 34

Debri Netting

Can be fixed using cable ties and is available in two sizes and in a variety of colours.

Sizes

- 50m x 2m
- 50m x 3m

Specification

- Fabric weight 75 g/m²
- Tensile strength 245 N/5cm
- Tear resistance 50 N
- Temperature resistance -40/+80 °C
- Wind-force coefficient Parallel Cfy 0,17
 Finishing with knitted buttonholes



Rubbish Chutes

A versatile 20" chute system ideal for situations where a rigid system is impractical. Each chute and side entry unit is supplied fitted with brackets and chains for safe and secure linkage. Made from HDPE plastic, the rubbish chute sections are manufactured here in the UK.

Fixing frames are available as an accessory and should be used to hold the system in place. The window mounting frame or fixing frame allows you to dispose of rubbish from inside a building, allowing the rubbish to be disposed of safely from a higher level.

We recommend that no more than 10 standard chutes are used per fixing frame.

Available from stock at 20" (500mm). Other sizes are available at 22" (560mm) and 30" (760mm).

Specifications for 20" Top Hopper

Diameter Top 650 mm
Diameter Bottom 400 mm
Height 1100 mm

Specifications for 20" chute (Chute sections are at 1.0M)

Diameter Top 500 mm
Diameter Bottom 400 mm
Height 1100 mm

Specifications for 20" side entry

Diameter Top 650 mm
Diameter Bottom 400 mm
Height 1100 mm

All are Stackable for storage and transport










Brickguards

Complete one piece construction with no separate parts. Made from high grade Impact modified polypropylene. A built in toe board clip maximises safety even in high winds.

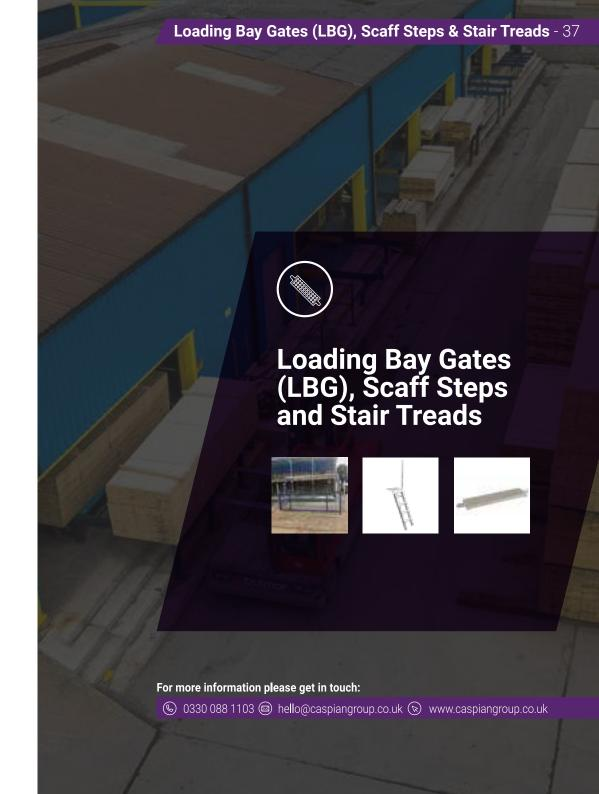












Loading Bay Gate

Provides safety of operatives who work on finished scaffolds.

To be used with tube and fittings. Rear Guardrails must be fitted to comply with TG20:13 and BS EN 13374.

'M' Loading Bay Arm 20.0kg 'M' Loading Bay Gate 20.0kg

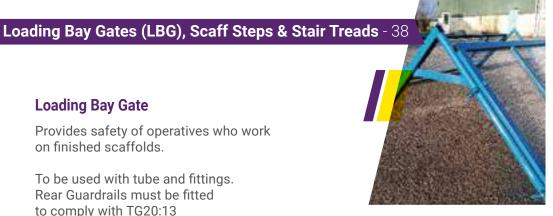


Scaff Steps

Designed to enable the fixing of the advance guard rail on the proceeding lift in line with recommended industry best practises. The step utilises the ledger above to provide the scaffolder with fall protection whilst installing the next lift. The scaffolder is protected by a guardrail which is already part of the scaffold structure, eliminating the need for additional parts to be fixed.

It can be used in any position along the ledger and with use for tube and fitting and well as system scaffolding using tubular ledgers.

Aluminium Scaff Step SG4 6.5ka






Stair Treads

Stair Treads provide a safe, easy to assemble and robust solution when a stair case is required in an area conventional ladders or stair towers are not viable.

Manufactured using pressed steel and monitored to ensure a satisfactory level of grip is provided to prevent slips on site.

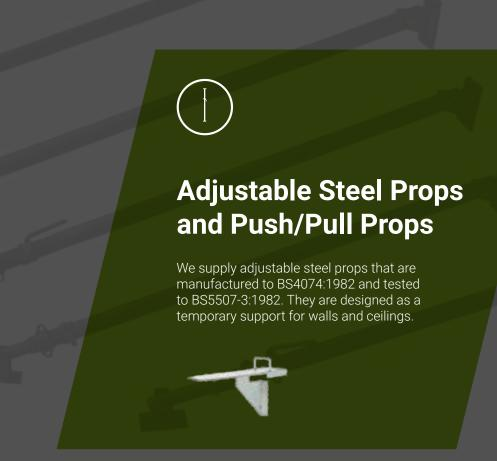
The product is Electro Plated with a yellow passivation to provide a high visibility access point.

Stair Tread	900mm Wide (3FT)	10.0KG
Stair Tread	1050mm Wide (3FT 6 Inch)	11.5KG
Stair Tread	1200mm Wide (4FT)	13.5KG









Safety is our priority, we supply the only UK fully tested steel props.

For more information please get in touch:



30 088 1103 🖾 hello@caspiang



www.caspiangroup.co.i

Adjustable Steel Props

We supply adjustable steel props that are manufactured to BS4074:1982 and tested to BS5507-3:1982. They are designed as a temporary support for walls and ceilings.

They have an outer tube of 60.3mm diameter and an inner tube of 48.3mm diameter, with head and base plates at 150 x 150 x 6mm and a 38mm dia hole.



The adjustable steel props come in a range of sizes from No. 0 to No. 4.

Code:	Description:	Closed (M):	Open (M):	Weight:
PROP0	Standard No. 0 Prop	1.014	1.829	9.96
PROP1	Standard No. 1 Prop	1.753	3.124	14.64
PROP2	Standard No. 2 Prop	1.981	3.352	15.25
PROP3	Standard No. 3 Prop	2.590	3.962	17.56
PROP4	Standard No. 4 Prop	3.200	4.876	20.87

Prop Supports

Used in conjunction with an adjustable steel prop. Designed as a fixing to secure walls whilst working around or below them. Can be fitted between courses on a double skin brick cavity, acting as a support for safe removal of lower brickwork.

Max Loading:	340KG	
Max Height:	3M	
Max Spacing:	900mm	
Head Plate :	150mm x 150mm x 12mm	

Adjustable Steel Push / Pull Props

Manufactured to BS4074:1982 and tested to BS5507-3:1982, for use in Formwork and Falsework applications. The heavy duty design allows support at any angle.

Base Plate 150 x 150 x 12mm Head Plate 150 x 90 x 12mm

The adjustable steel push / pull props come in a range of sizes from No. 0 to No. 4


Code:	Description:	Closed (M):	Open (M):	Weight:
PPPROP0	Standard No. 0 Push/ Pull Prop	1.140	1.829	9.96kg
PPPROP1	Standard No. 1 Push/ Pull Prop	1.850	3.124	14.64kg
PPPROP2	Standard No. 2 Push/ Pull Prop	2.080	3.352	15.25kg
PPPROP3	Standard No. 3 Push/ Pull Prop	2.690	3.962	17.56kg
PPPROP4	Standard No. 4 Push/ Pull Prop	3.300	4.876	20.87kg



Fixed and Adjustable U Heads

Manufactured and tested to BS1139 and EN74. Designed to be used in conjunction with adjustable steel props or system scaffolding, such as the Cup type or Wedge type. The main function being, to hold a timber beam securely in place.

The 'Fixed' u head has a spigot measuring 75mm in length and 16mm diameter, which slots directly into the prop or system scaffolding.



The 'Adjustable' U head offers a 500mm rolled threaded tube which can be adjusted by the wing nut collar. SWL = 4 Tonnes (Concentric Loading)

Code:	Description:	Gap:	Width:	Height:	Weight:
PROPUH4	4" (100MM) Fixed U Head	120	100	100	1.70kg
PROPUH6	6" (150MM) Fixed U Head	170	150	100	2.60kg
PROPUH8	8" (200MM) Fixed U Head	220	200	100	2.90kg

Adjustable U Heads

Code:	Description:	Gap:	Width:	Height:	Weight:
PROPUHA4	4" (100MM) Adjustable U Head	120	100	100	4.20kg
PROPUHA6	6" (150MM) Adjustable U Head	170	150	100	5.15kg
PROPUHA8	8" (200MM) Adjustable U Head	220	200	100	5.35kg



Adjustable Steel Trench Struts

Manufactured to BS4074:1986 and tested to BS5507-3:1982. For use in trenching applications, used horizontally as a means to secure trench sheets in order to support the trench walls and prevent collapse.

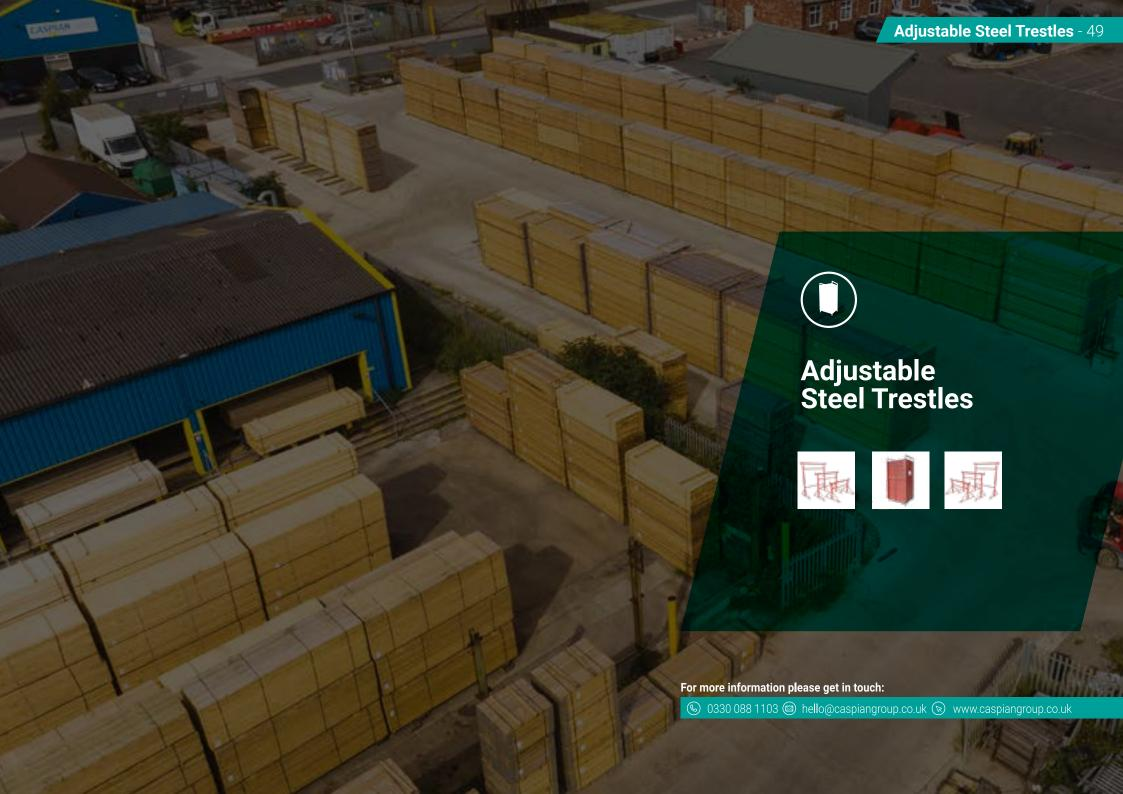
The plates which are $75 \times 75 \times 6$ mm have a clawed design in order to grip timber bearers to provide a secure fit.

Available in sizes No.0 to No. 3

SWL - 3.5 Tonnes

Code:	Description:	Closed (M):	Open (M):	Weight:
STRUT0	HD Trench Strut Size 0	0.32	0.47	4.0kg
STRUT1	HD Trench Strut Size 1	0.49	0.73	5.8kg
STRUT2	HD Trench Strut Size 2	0.69	1.09	7.7kg
STRUT3	HD Trench Strut Size 3	1.03	1.73	11.0kg





Adjustable Steel Trestles

Manufactured to BS1139 and designed to work with timber scaffold boards. Ideal for safe access to height without use of a ladder or scaffold tower.

Manufactured from tubular steel and finished with red powder coat the trestles are lightweight and durable.

Adjustable steel trestles are able to hold 4 timber scaffold boards with a max width of 225mm each.


Available in 3 sizes, either pre-assembled or flat packed in quantities of 40 or 80pcs.

SWL 460KG at 1.2M Load Centres.

Code:	Description:	Closed (M):	Open (M):	Weight:
TRES1	Adjustable Steel Trestle Size 1	572	805	6.8kg
TRES2	Adjustable Steel Trestle size 2	730	1200	8.4kg
TRES3	Adjustable Steel Trestle size 3	1035	1680	9.3kg








Galvanised Steel Ladders

We supply steel ladders that have been certified and tested to EN131 and produced using high quality galvanised steel, combining strength and durability for long lasting corrosion resistance. With angled non slip rungs and rubber feet as standard.



Available from 3.0M to 8M in length.

Description:	Number of Rungs:	Weight:
3.0M Galvanised Steel Ladder	10	11.1kg
3.5M Galvanised Steel Ladder	11	12.2kg
4.0M Galvanised Steel Ladder	13	14.3kg
5.0M Galvanised Steel Ladder	16	17.5kg
6.0M Galvanised Steel Ladder	20	25.8kg
7.0M Galvanised Steel Ladder	23	29.6kg
8.0M Galvanised Steel Ladder	26	33.3kg

Please see page 15 for Pressed Steel Ladder Clamps, used to secure to a structure.



Reversible Ladder Gates

"Ideal solution to prevent falls from height from ladder access areas"

Connects to the scaffold using two pressed steel couplers, our ladder gate is filled with an extra strong mesh and a pressed steel toe board, making it robust and long lasting. With its self-closing spring, this ensures the gate cannot open and is built to last.

Ladder Gate 10KG

Ladder Trap Doors

The ladder trapdoors are designed to safeguard previously unguarded holes, where ladder access in through each lift.

They have been engineered with safety and usability in mind. The ladder trap is the flattest on the market due to its design which uses a flat steel strip, welded mesh and it's 'fall through' handle. It is therefore the most suitable solution trap hazard.

It can be easily assembled by lifting the rear bracket over the toe board and quickly securing by tightening the fixing bolts. An open position securing option can also be done by flicking the lock down.

High quality mesh infill and hi vis powder coated finish.

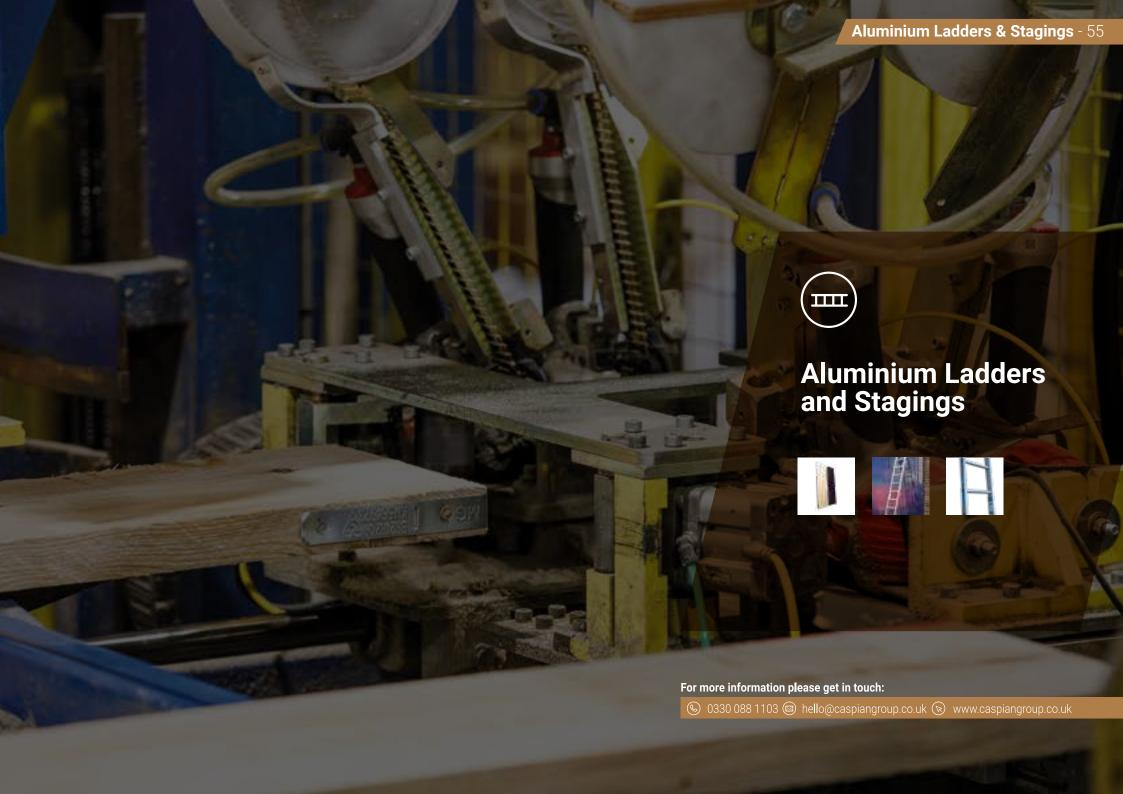
Ladder Trap Door 5KG

GANGE GO NOT CUMP



Aluminium Ladder Guards

Our ladder guards are available in two sizes, 315mm wide and 250mm wide. Our ladder guards comply to newly released guidelines from the Health and Safety Executive and come complete with padlock and chain. Ladder guards are the ideal deterrent to unauthorised use of ladders, they are also useful on site as a method of protecting a ladder when not in use. They can be used to prevent access to ladders in areas where scaffolding may be incomplete or dangerous, therefore safeguarding visitors and site employees from hazardous areas.



Aluminium Ladders

Conforming to British and European standards EN131 the ladder safety supports a maximum load of 150KG.

EN131 Aluminium single section ladders are designed for the needs of the commercial and light trade building and construction industries. This ladder is fitted with the unique 'D' shaped Safety Rungs which feature a flat-topped surface to provide maximum safety and comfort.



With heavy gauge, box section stiles and serrated edges this ladder offers a secure handhold and a secure positive grip to walls, sills and gutters.

Also available as an extension ladder in Double, (ID), and Triple, (IT), section lengths

Description:	Rungs:	Height:	Weight
Aluminium Single Section Ladder 2.0	7	1.92m (6'3")	3.6
Aluminium Single Section Ladder 2.5		2.42m (7'11")	4.6
Aluminium Single Section Ladder 3.0	11	2.92m (9'7")	5.7
Aluminium Single Section Ladder 3.5	13	3.42m (11'2")	6.7
Aluminium Single Section Ladder 4.0	15	3.92m (12'10")	7.8
Aluminium Single Section Ladder 4.5	17	4.42m (14'6")	8.8
Aluminium Single Section Ladder 5.0	19	4.92m (16'1")	9.9
Aluminium Single Section Ladder 5.5	21	5.42m (17'9")	10.9


Stagings

Aluminium Stagings are available in 450mm and 600mm widths and conform with British Standard BS 2037 Class 1, supporting a maximum static load of 275kg.

Constructed from robust aluminium box sections stiles with either Timber Slatted Decking infills or Phenol Anti-Slip Ply infill to provide additional strength means that these stagings are lightweight and extremely strong.

The infills can be easily replaced allowing a long life, hard wearing and virtually indestructible staging.

The 600mm staging width conforms with current building regulations allowing these stagings to be used as a direct replacement for standard scaffold boards.



Available in lengths from 8' to 24', (2.44m to 7.32m).


Please turn over to pages 58 & 59 for Staging specification





Code:	Length:	Width:	Weight:
AP8	8'0" (2.44m)	1'6" (450mm)	13.0kg
AP10	10'0" (3.05m)	1'6" (450mm)	15.5kg
AP12	12'0" (3.66m)	1'6" (450mm)	19.0kg
AP14	14'0" (4.27m)	1'6" (450mm)	 22.0kg
AP16	16'0" (4.88m)	1'6" (450mm)	33.6kg
AP18	18'0" (5.49m)	1'6" (450mm)	37.8kg
AP20	20'0" (6.10m)	1'6" (450mm)	35.0kg
AP22	22'0" (6.71m)	1'6" (450mm)	 29.4kg
AP24	24'0" (7.32m)	1'6" (450mm)	29.4kg
WAP8	8'0" (2.44m)	1'12" (600mm)	15.6kg
WAP10	10'0" (3.05m)	1'12" (600mm)	18.6kg
WAP12	12'0" (3.66m)	1'12" (600mm)	22.8kg
WAP14	14'0" (4.27m)	1'12" (600mm)	28.2kg
WAP16	16'0" (4.88m)	1'12" (600mm)	33.6kg
WAP18	18'0" (5.49m)	1'12" (600mm)	42.0kg
WAP20	20'0" (6.10m)	1'12" (600mm)	42.0kg
WAP22	22'0" (6.71m)	1'12" (600mm)	42.0kg
WAP24	24'0" (7.32m)	1'12" (600mm)	42.0kg

Phenol Anti-Slip Ply Infill



Code:	Length:	Width:	Weight:
AP8WD	8'0" (2.44m)	1'6" (450mm)	13.0kg
AP10WD	10'0" (3.05m)	1'6" (450mm)	15.5kg
AP12WD	12'0" (3.66m)	1'6" (450mm)	19.0kg
AP14WD	14'0" (4.27m)	1'6" (450mm)	22.0kg
AP16WD	16'0" (4.88m)	1'6" (450mm)	33.6kg
AP18WD	18'0" (5.49m)	1'6" (450mm)	37.8kg
AP20WD	20'0" (6.10m)	1'6" (450mm)	35.0kg
AP22WD - made to order	22'0" (6.71m)	1'6" (450mm)	29.4kg
AP24WD	24'0" (7.32m)	1'6" (450mm)	29.4kg
WAP8WD	8'0" (2.44m)	1'12" (600mm)	15.6kg
WAP10WD	10'0" (3.05m)	1'12" (600mm)	18.6kg
WAP12WD	12'0" (3.66m)	1'12" (600mm)	22.8kg
WAP14WD	14'0" (4.27m)	1'12" (600mm)	28.2kg
WAP16WD	16'0" (4.88m)	1'12" (600mm)	33.6kg
WAP18WD	18'0" (5.49m)	1'12" (600mm)	33.6kg
WAP20WD	20'0" (6.10m	1'12" (600mm)	42.0kg
WAP22WD	22'0" (6.71m)	1'12" (600mm)	42.0kg
WAP24WD	24'0" (7.32m)	1'12" (600mm)	42.0kg



Readyfix Transoms

The ReadyFix Transom (Pre-Fabricated Structural Transom) unit provides a quickly erected independent system scaffold unit from standard scaffold tube. Also known as "bones" or "Double Arms", readylok transoms are available in 3 board, 4 board or 5 board wide.

They dramatically cut down on the number of fittings used traditionally, and save time erecting and dismantling a scaffold. This means they are faster to install, which will save you time and money on your project.

Our Readylok transoms are fully compliant with NASC guidelines and meet TG20 requirements.

This unit will drastically reduce the amount of fittings required on-site. Combined with an exceptionally strong corner joint, which in certain circumstances may allow ledger bracing to be omitted, cost savings can be achieved on both equipment and labour.

NASC Approved: - TG20:13 Compliant Product!



Also available are the Klawz Scaffold fitting, designed primarily for use with Readlok Transoms. (See page 17)





5 Board Ready fix Transom	7.64kg
4 Board Ready Fix Transom	7.2kg
3 Board Ready Fix Transom	6.7kg



Board Bearers

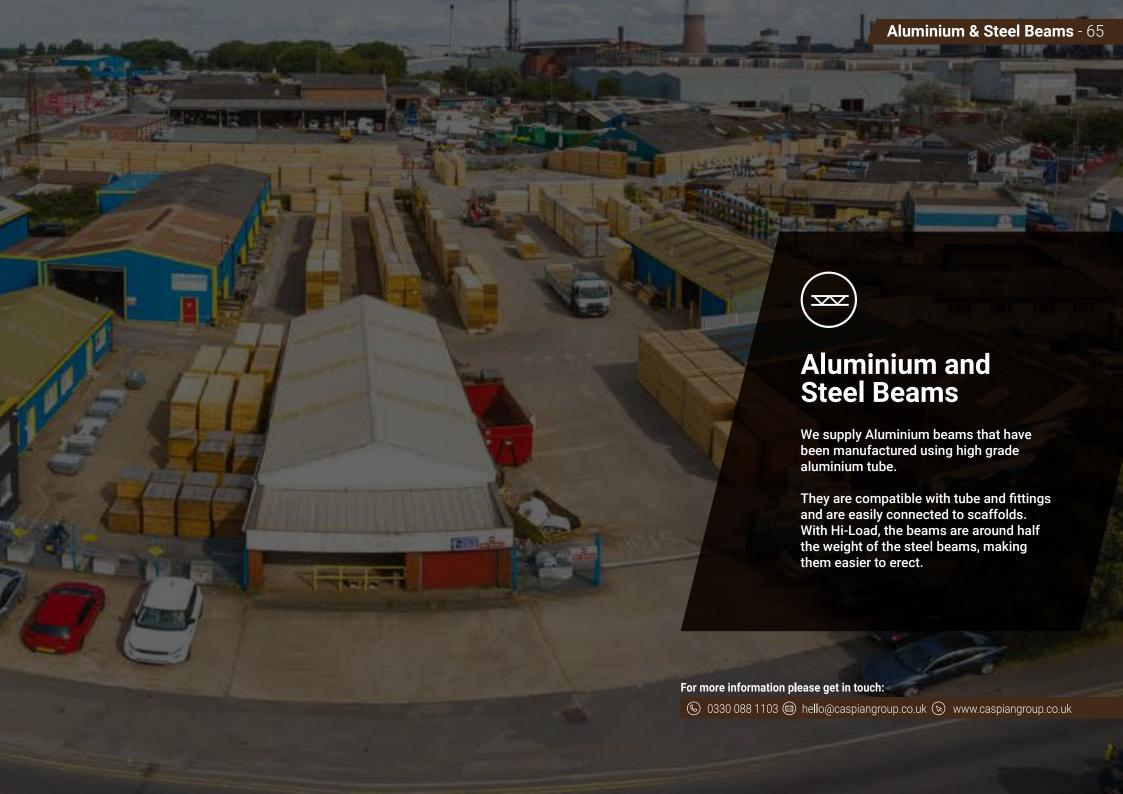
In addition to the above, we also stock Extending tubular transoms. available in 4+3 board and 5+3 board, Plain tube and wedge type. These are used with Scaffold Fittings on a conventional tube and fitting scaffolding or KLok Scaffolding.

5 Board + 3 Extension Plain Tube Type	6.88kg
4 Board + 3 Extension Plain Tube Type	6.16kg
5 Board + 2/3 Extension Wedge Type	8.17kg
4 Board + 2/3 Extension Wedge Type	7.52kg









450mm Aluminium Beams

We supply Aluminium beams that have been manufactured using high grade aluminium tube. They are compatible with tube and fittings and are easily connected to scaffolds. With Hi-Load, the beams are around half the weight of the steel beams, making them easier to erect.

Using our Universal spigot connector, they are compatible with all other beams on the market

Manufactured here in the UK, using 6082 T6 aluminium alloy fully tested and designed to BS EN 1999-1-1 euro code 9.

- Fully compatible with other 450mm deep beams
- Standard lengths: 4, 6 and 8 metres
- lacksquare Massive strength to weight ratio
 - incorporates extruded oval cross members
- Independent Consulting Engineers reports
- Conforms to BS 8118 & BS EN 1999-1-1

4.0M Aluminium Beam 450mm Deep 6.0M Aluminium Beam 450mm Deep 8.0M Aluminium Beam 450mm Deep







750mm X Beam Aluminium

X-Beams are a lightweight alternative to traditional style scaffolding beams. They possess an unsurpassed weight to strength ratio thanks to their unique frame design that means less beams per job. The X-Beam's quick fit connecting system using spring clips and spigots also means easy assembly, yet another advantage over traditional style scaffolding.

750mm X-Beams are available in a range of lengths from 1 to 6 metres

- Less beams required per job
- Larger spans for less money
- Reduced labour and installation time
- Lengths of 1, 2, 3, 4, 5 and 6 metres available
- Overall depth 750mm (centre to centre)
- Weight 8kg/m
- Conforms to BS8118 (Section 3) & BS EN 1999-1-1
- Independent Engineers report verification

1.0M Aluminium X Beam 750mm Deep
2.0M Aluminium X Beam 750mm Deep
3.0M Aluminium X Beam 750mm Deep
4.0M Aluminium X Beam 750mm Deep
5.0M Aluminium X Beam 750mm Deep

6.0M Aluminium X Beam 750mm Deep



Steel Ladder Beams

Manufactured from S355 3.2mm grade tube to create a lighter beam, although 4mm tube is available if required. Available in self-colour or galvanised.

Fully compatible with traditional tube and fittings, used to enable clear spans to be constructed between adjacent scaffolding structures.

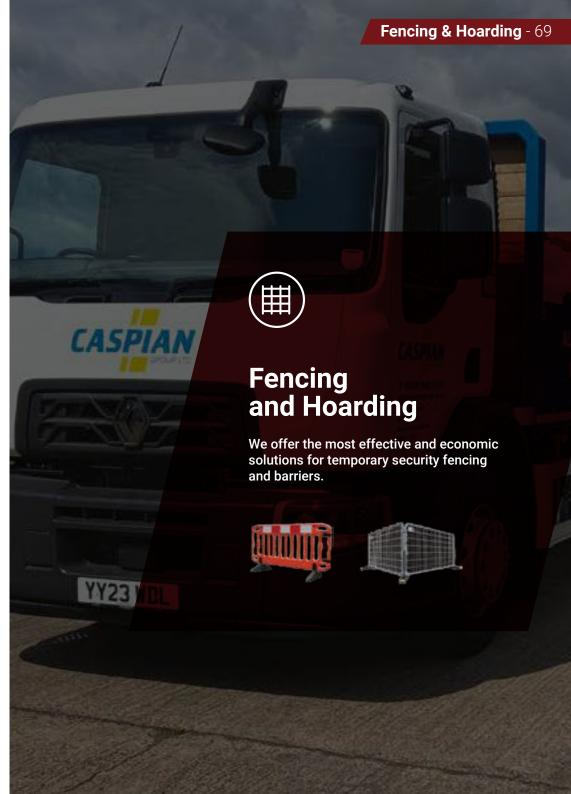
Tested to BS EN 12811 & Complies with the loading requirements of TG20.

21FT / 6.4M Steel Ladder Beam	76.4KG
16FT / 4.8M Steel Ladder Beam	57.9KG
13FT / 3.9M Steel Ladder Beam	47.0KG
10FT / 3.0M Steel Ladder Beam	36.1KG









Temporary Fencing (anti-climb) panels & Ancillaries

We supply three main types of fencing panels. They are Safeweld HD, Safeweb HD and Roundtop HD. All the panels we manufacture are mig welded to give extra strength on the joints, and because every panel is made by hand, each one is checked as it is completed so we avoid the quality problems that can affect automated manufacturing The Safeweld Panel is a general use, heavy duty anti-climb panel ideal for most temporary fencing requirements. It is made from 35mm Heavy duty (British) tube and has a square top construction.



The **Safeweb Panel** is a Safeweld panel with corner webs added to give it even more strength. This panel is generally used by hire companies due to it's durability and high re-use qualities as well as ease of repair should it ever get damaged.

Roundtop Panels are made from a single continuous tube for the top and sides and is ideal for any temporary fencing requirement. The Roundtop panel is the best looking panel available and has the strength of a Safeweb panel.

In-ground Kits are used where the panels need to be fixed into the ground to give a more permanent or stronger fixing.

Powder Coating is available to a single colour of your choice to match corporate requirements.

Bespoke Manufacturing is available should you have any special requirements or need to fit a panel to a plastic barrier etc.







Heavy Duty Solid Steel Hoarding

Available in 2.0m high as standard and 2.4m high to order and can be powder coated or painted to any corporate colour. With a full range of bracing systems and the ability to design solutions for unusual site conditions, we can supply high quality, safe, user friendly and value for money hoarding.



Water Filled (Traffic Management) Barriers

ABS3 Economy Barrier: A red and white water or sand filled barrier, available with or without the hi-viz reflective plank on top. Designed to give a quick, easy and safe method of separating pedestrians and traffic.



ABS2 HD Barrier: A Heavy duty, red and white water or sand filled barrier. The barriers can be used on their own or with a mesh or solid panel above. Designed to give maximum protection at an industry leading price.

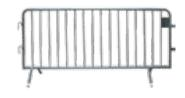


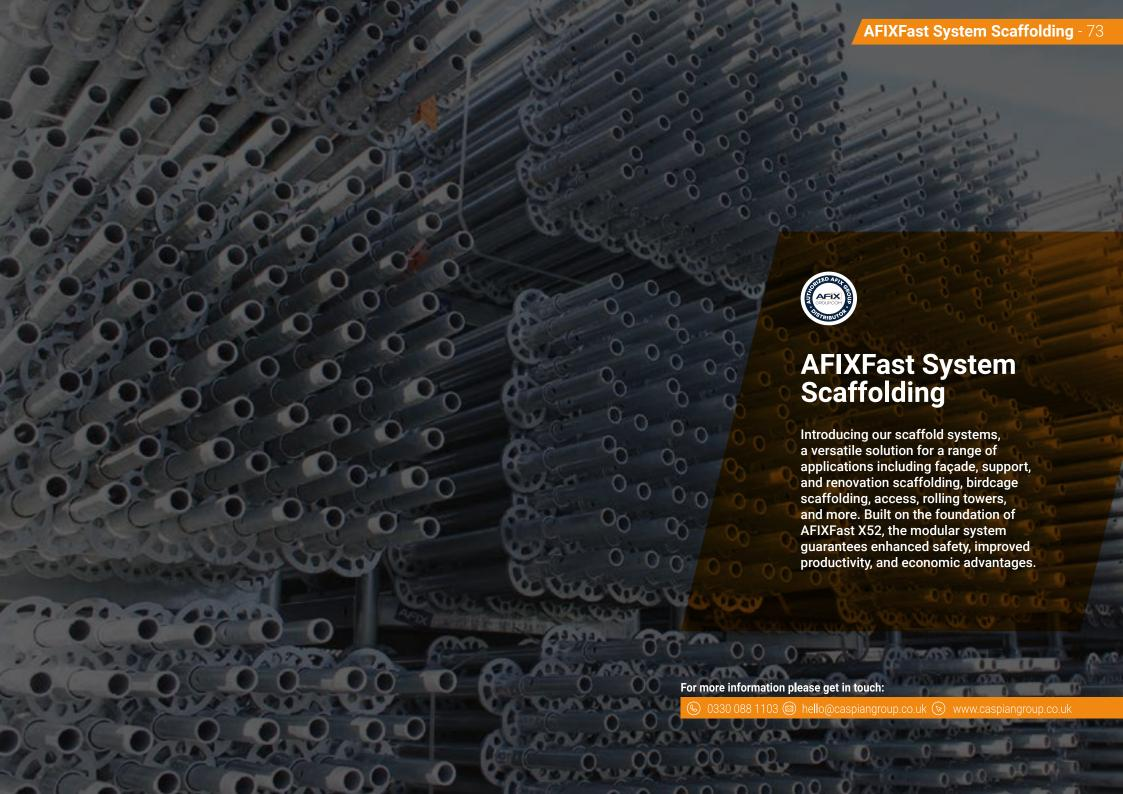
For pedestrian restraint systems making it ideal for event management and pedestrian control usage.



Crowd Control Barriers

Light weight galvanised barrier with extra strength fixed legs. 2.3M Wide for increased stability. Ideal for use in crowd and traffic control.





AFIXFast X52

AFIXFast X52 is a modular system designed for various applications, including façade, support and renovation scaffolding, birdcage scaffolding, access and rolling towers, hanging or free-standing scaffolding, and much more.

These scaffolding components are produced in high-quality steel and are extremely suitable for heavily loaded scaffolding constructions.















Professional Applications

The lives of professionals depend on reliable scaffolding material. That is why we produce AFIXFast X52 system scaffolding:

- Stronger: Made from high-quality steel S355J0H with a yield strength ≥ 400 N/mm² and 3.2 mm steel wall thickness.
- Safer: Increased load capacity with rigid beam connection and 10 mm rosette thickness, plus anti-slip surface on steel scaffolding decking.
- More durable: Features high corrosion resistance through hot-dip galvanisation and self-healing zinc-magnesium coating on steel floors and decks.
- More complete: Extendable with staircases, stages, stands, accessories, and screens, suitable for construction, industry, infrastructure, events, etc.
- Certified: Complies with European standards EN 12810/12811 and current regulations, certified for weight loads up to class 6.



Numerous Applications

System scaffolding can be assembled quickly and without additional tools. With the same scaffolding material, you can build both standard and complex scaffolding constructions.









Universal, Multifunctional and Efficient

The rosette is connected to the wedge head into which the wedge is inserted. By striking the wedge, the wedge head presses against the standard and both scaffolding elements are firmly connected. AFIXFast rosette connections are EN-compliant and can be loaded up to class 6.

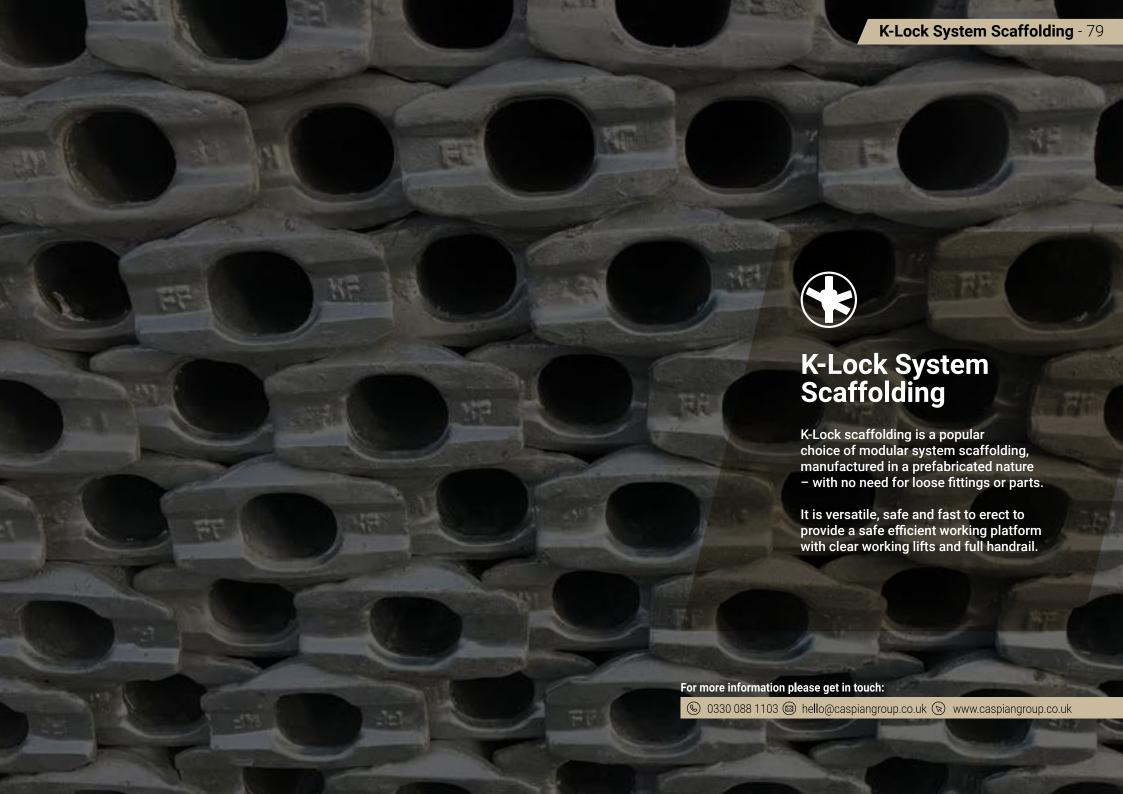
- System scaffolds offer the highest safety level up to class 6
- Increased productivity through the wedge-jump principle
- Reduced labour costs through fast assembly and dismantling
- Minimal tools required
- Durable for indoor and outdoor use

AFIXfast System Scaffolding is modular and high-performance

European Standards

European standards EN 12810/12811 are basic documents for scaffold manufacturers. These describe the measures and standards that must be used to construct temporary scaffolding at height. Certification by external inspection bodies such as TUV, DIBT, TSE, NF, etc. provides extra proof that the standards are met. Certification is mandatory in some countries.





With its unique locking system, horizontal ledgers and transoms can be connected to the cups on standards in one simple action without the use of loose fittings.


K-Lock can be erected in straight or circular configurations and can be used for both access and support applications.


Resulting in a system that is cost effective, quick and easy to install, adapt as per requirements and dismantle.

K-lock is available painted, powder coated, electroplated or fully galvanised.

Fully Galvanised for appearance and performance.

The key to the system is the 360° node point which can lock up to four components in one easy hammer blow. Node points are spaced on all standards at 500mm intervals to ensure that correct working lifts can be provided and handrails are positioned at the correct height.







The System has a full range of standards and ledger sizes to meet all requirements and can be used with standard 38mm Scaffold boards or alternatively with System Battens using the Omega components.

For full flexibility K-lock can be supplied with additional inside boards. One inside board gives a full six board wide platform. Two board and three board platforms using hop up brackets can be supplied in both regularly supported boards and the Omega Batten System for additional working platform

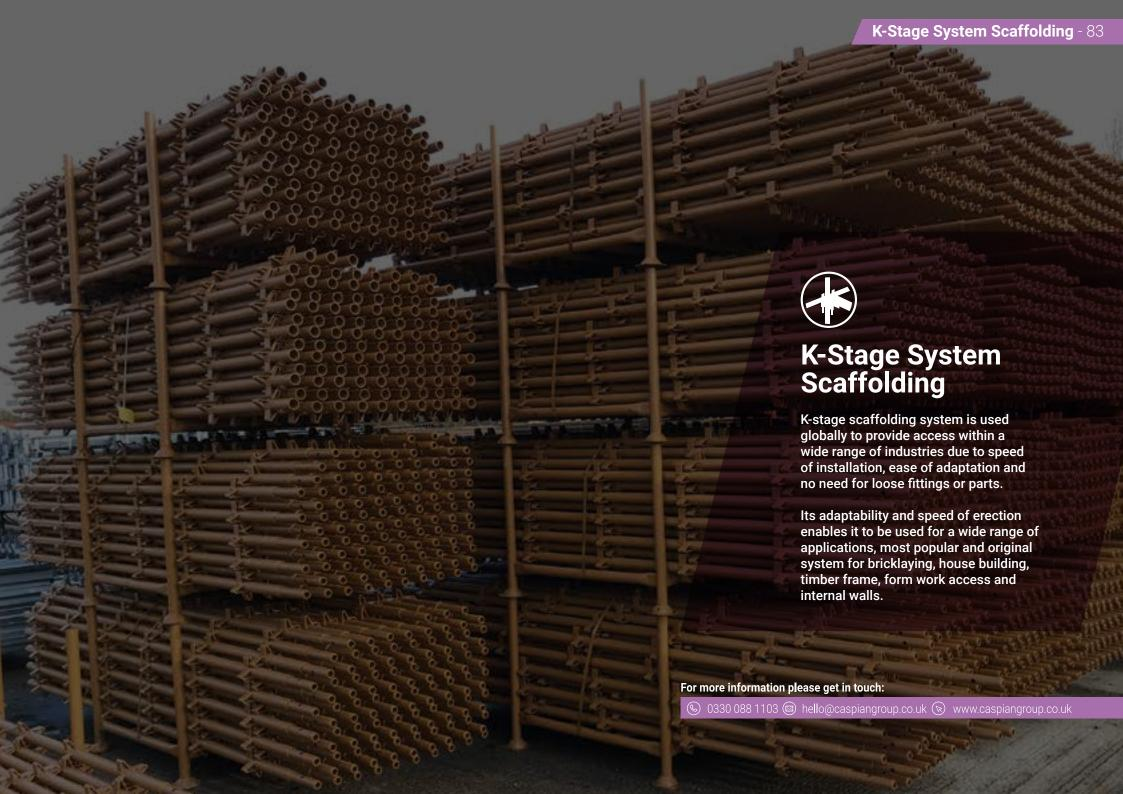
K-Lock is totally versatile, the 360°node point allowing ledgers and bracing to be located at one level. K-lock is ideal for circular applications allowing the ledgers to be rotated around the pocket. Additional components can be supplied to create Staircases, Loading Towers, Mobile Towers and Birdcage scaffolds.

K-Lock has met or exceeded the criteria for Quality, Technical Specification and Compliance to EN 12810 and EN 12811 2004.

Every K-Lock component is galvanised, making this system very durable and resistant to corrosion. The K-Lock system can be used with Scaffold boards or be easily combined with our range of 'Omega K-Lock' accessories to make it one of the most reliable and flexible systems available.







K-stage is quicker to erect than conventional scaffolding it eliminates the use of obstructive internal bracing.

With the virtual elimination of loose fittings, losses are minimal.

The system comprises five basic components which, when combined with our comprehensive range of accessories, make K-Stage simple, safe and versatile.

Designed featuring a wedge-type locking system that connects standards (vertical tubes) and ledgers (horizontal tubes), in one easy step.

K-stage is available painted, powder coated, electroplated or fully galvanised. Painted being a 4mm Wall thickness and Galvanised being 3.2mm Wall thickness.

- Increased productivity
- Minimal loose fittings
- Simple and fast to erect
- Adaptable and cost effective


K-Stage can be used in multi-storey, high-rise, or low level applications and is particularly suitable for Self-Build where both safety, ease of use and economy are paramount. Due to the modular nature of the system standard spacing and lift heights are at preset centres ensuring constant level.

Levelling by spirit level is only required at the base lift. Each component is connected with a wedge fitting. Only a hammer is required for tightening.

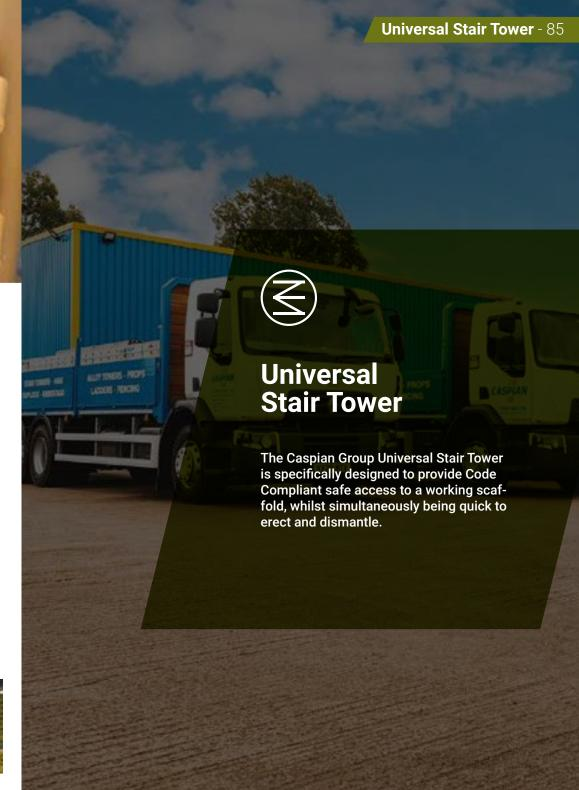


K-Stage Staircases can be incorporated within the structure using standard parts to provide safe access to the working level avoiding the need for ladders. Fully hand railed with access landings, K-Stage provides the safest solution for movement of operatives.

K-Stage can also be adapted to form a loading tower where bricks and mortar can be raised to the working level by fork lift or other mechanical handling. A hand railed safety gate ensures full protection when being loaded distancing operatives from the load bay when the gate is raised.







All components are purposely designed to work as a system, this allows for flexibility of layouts with respect to lifts and access /egress points.

Standards landings, ledger beams, flights and guard rails are all specific to the universal tower. All components are fabricated from galvanised steel for long term durability.

The Universal Stair Tower has undergone both rigorous physical testing and assessment by calculation by independent testing organisations, which have been derived in accordance with the following codes of practice.

BS EN 12810-1:2003

 Façade scaffolds made of prefabricated components, Product specifications.

BS EN 12810-2:2003

 Façade Scaffolds made of prefabricated components.
 Particular methods of structural design.

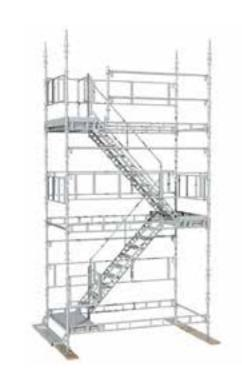
BS EN 12811:1 2003

Temporary works equipment.
 Scaffolds performance requirements and general design.

BS EN 12811:3 2003

- Temporary works equipment. Load testing.





Safety

- Only individuals with appropriate training and experience should erect the universal tower.
- The guidance issued in the latest versions of Health and Safety Legislation should be adhered to at all times. This includes, but is not limited to, the Health and Safety at Work Act. Work at Height Regulations, and the Construction Regulations Safe Place of Work Act.
- Always work to the guidance of NASC SG04:15
- Harnesses should be worn and secured to a suitable location at all times when erecting the Universal Stair Tower.
- Always work in accordance with the requirements of any site specific risk assessments.





If you've read our history you'll know that export is how our Company started, it's in our blood.

40 Years Experience

With more than 40 years' experience of supplying an international market Caspian continues to be unrivalled in the export of scaffold boards and scaffolding supplies.

Exporting all over the world remains a key part of our business and we have a dedicated team with years of knowledge of getting our customers products to where they need to be, on time every time.

Caspian has shipped to over 35 countries for industries including vacht building. aerospace engineering, pipeline installation, and many, many more.

Our team is fluent in the complexities of exporting to Country specific requirements on payload (safety, balance and maximum efficiency), authorisation, certification and documents packs.







Our approach is flexible to suit your Company needs, we can deliver direct to your international site or liaise with your own preferred hauliers.

We offer a full service from loading, documentation, shipping and Certificates of Compliance & Conformity, ensuring our customers a reliable solution for all their scaffolding needs.

Through our dedicated shipping agents we are able to search all modes of transport to obtain the best rates and also the best service.

We can also offer packing to export standards (ISPM-15).

□ Road

We offer truck or rail transport, this is mainly used through the Euro zone and onwards to North Africa or into the Baltic States. As an alternative, this service is normally faster than the conventional ocean freight options to some countries.



The most common we use are FCL (full container loads) be these 20ft, 40ft or 40ft HC containers. We are also able to offer LCL (less container loads), this is a shared container with other goods.



Most commonly used for small packages and parcels through one of the well-known couriers or pallets of equipment. There are however, large specialist aircraft such as the AN-225 and AN-124 which are capable of loads up to 189 tonnes.



For more information please get in touch:



Documentation

- EUR1.
- EU certificates of origin,
- ARAB/BRITISH certificates of origin
- SONCAP certificate for Nigeria.
- Bills of lading Sea
- Airway Bills Air
- CMR Road
- Letters of Credit / Export payment methods
- Cargo Insurance
- Plus many more



© 0330 088 1103 © export@caspiangroup.co.uk © www.caspiangroup.co.uk

Conversion Charts



Distance

1 inch	2.54 centimetres
1 foot	0.3048 metres
1 yard	0.9144 metres
1 rod	5.0292 metres
1 chain	20.1168 metres
1 mile	1.6093 kilometres
1 nautical mile	1.852 kilometres
1 millimetre	0.0394 inches
1 centimetre	0.3937 inches
1 decimetre	0.3281 feet
1 metre	3.2808 feet
1 metre	1.0936 yards
1 kilometre	0.6214 miles
1 kilometre	0.5399 nautical miles

Weight

1 ounce	28.35 grams
1 pound	0.4536 kilograms
1 hundredweight	50.802 kilograms
1 ton	907.18 kilograms
1 gram	0.0353 ounces
1 hectogram	3.527 ounces
1 kilogram	2.2046 pounds
1 ton	1 016 tonnes

Surface Area

1 sq. inch	6.4516 sq. centimetres	
1 sq. foot	929.03 sq. centimetres	
1 sq. yard	0.8361sq. metres	
1 acre	4046.9 sq. metres	
1 sq. mile	2.59 sq. kilometres	
1 sq. centimetre	0.1550 sq. inches	
1 sq. metre	1.1960 sq. yards	
1 acre	4840 sq. yards	
1 hectare	2.4711 acres	
1 sq. kilometre	0.3861 sq. miles	

Volume

1 cu. inch	6.387 cu. centimetres	
1 cu. centimetre	0.0610 cu. inches	
1 cu. foot	0.0283 cu. metres	
1 cu. decimetre	0.035 cu. feet	
1 cu. yard	0.7646 cu. metres	
1 cu. metre	1.3080 cu. yards	

To Convert Multiply By

feet to metres 0.3048 yards to metres 0.9144 miles to kilometres 1.609344 sq. inches to sq. centimetres 6.4516 sq. metres to sq. feet 10.7639 sq. miles to sq. 2.58999 kilometres acres to hectares 0.404678 cu. inches to cu. centimetres 16.3871 cu. inches to litres 0.016387 cu. inches to litres 0.016387 cu. feet / min to litres / min 28.3168 imperial gallons to litres 4.546 ounces to grams 28.3495 pounds to kilograms 0.4536 tons to kilograms 1016.05 centimetres to inches 0.393701 metres to feet 3.2808 metres to yards 1.09361 kilometres to miles 0.621371 sq. centimetres to sq. inches 0.155 sq. feet to sq. metres 0.092903 sq. kilometres to acres 2.47101 cu. centimetres to cu. inches 0.0610237 cu. metres to cu. inches 61.024 litres to imperial ga	inches to centimetres	2.54
miles to kilometres 1.609344 sq. inches to sq. centimetres 6.4516 sq. metres to sq. feet 10.7639 sq. miles to sq. 2.58999 kilometres acres to hectares 0.404678 cu. inches to cu. centimetres 16.3871 cu. inches to litres 0.016387 cu. feet / min to litres / min 28.3168 imperial gallons to litres 4.546 ounces to grams 28.3495 pounds to kilograms 0.4536 tons to kilograms 1016.05 centimetres to inches 0.393701 metres to feet 3.2808 metres to yards 1.09361 kilometres to miles 0.621371 sq. centimetres to sq. inches 0.155 sq. kilometres to sq. miles 0.386103 hectares to acres 2.47101 cu. centimetres to cu. inches 0.0610237 cu. metres to cu. feet 35.3147 litres to cu. inches 61.024 litres to imperial gallons 0.219969 grams to pounds 0.00220462 kilogra	feet to metres	0.3048
miles to kilometres 1.609344 sq. inches to sq. centimetres 6.4516 sq. metres to sq. feet 10.7639 sq. miles to sq. 2.58999 kilometres acres to hectares 0.404678 cu. inches to cu. centimetres 16.3871 cu. inches to litres 0.016387 cu. feet / min to litres / min 28.3168 imperial gallons to litres 4.546 ounces to grams 28.3495 pounds to kilograms 0.4536 tons to kilograms 1016.05 centimetres to inches 0.393701 metres to feet 3.2808 metres to yards 1.09361 kilometres to miles 0.621371 sq. centimetres to sq. inches 0.155 sq. kilometres to sq. miles 0.386103 hectares to acres 2.47101 cu. centimetres to cu. inches 0.0610237 cu. metres to cu. feet 35.3147 litres to cu. inches 61.024 litres to imperial gallons 0.219969 grams to pounds 0.00220462 kilogra	yards to metres	0.9144
sq. metres to sq. feet sq. miles to sq. kilometres acres to hectares cu. inches to cu. centimetres cu. inches to litres cu. inches to litres cu. feet / min to litres / min imperial gallons to litres cunces to grams pounds to grams pounds to kilograms tons to kilograms centimetres to inches metres to yards metres to yards kilometres to miles sq. centimetres to sq. inches sq. kilometres to sq. miles hectares to acres cu. metres to cu. feet / min litres to imperial gallons centimetres to cu. feet / min litres to imperial gallons cu. centimetres to sq. feet / min litres to imperial gallons grams to pounds cu. conditions con		1.609344
sq. miles to sq. kilometres acres to hectares cu. inches to cu. centimetres cu. inches to litres cu. inches to litres cu. feet / min to litres / min imperial gallons to litres ounces to grams pounds to grams pounds to kilograms tons to kilograms tons to kilograms centimetres to inches metres to feet sq. centimetres to sq. inches sq. feet to sq. metres sq. kilometres to sq. miles hectares to acres cu. metres to cu. feet litres to imperial gallons grams to ounces grams to pounds conditions centimetres to cu. feet / min cu. centimetres to cu. feet / min cu. centimetres to pounds conditions	sq. inches to sq. centimetres	6.4516
kilometres acres to hectares cu. inches to cu. centimetres cu. inches to litres cu. feet / min to litres / min imperial gallons to litres 4.546 ounces to grams 28.3495 pounds to grams 453.592 pounds to kilograms 1016.05 centimetres to inches 0.393701 metres to feet 3.2808 metres to yards kilometres to miles 0.621371 sq. centimetres to sq. inches sq. feet to sq. metres sq. kilometres to sq. miles hectares to acres 2.47101 cu. centimetres to cu. inches cu. metres to cu. feet litres to cu. inches 61.024 litres / min to cu. feet / min 0.0353 litres to imperial gallons grams to pounds 0.00220462 kilograms to pounds 2.20462	sq. metres to sq. feet	10.7639
cu. inches to cu. centimetres cu. inches to litres cu. inches to litres cu. feet / min to litres / min 28.3168 imperial gallons to litres ounces to grams 28.3495 pounds to grams 453.592 pounds to kilograms 1016.05 centimetres to inches 0.393701 metres to feet 3.2808 metres to yards kilometres to miles 0.621371 sq. centimetres to sq. inches sq. feet to sq. metres 0.092903 sq. kilometres to sq. miles hectares to acres 2.47101 cu. centimetres to cu. inches 0.0353 litres to imperial gallons grams to ounces 0.035274 grams to pounds 1.03687 28.3168 1.0456 0.4536 0.4536 0.4536 0.621371 0.621371 0.621371 0.621371 0.621371 0.6386103 0.621371 0.6386103 0.621371 0.6386103 0.6386103 0.647101 0.6610237 0.6610237 0.6610237 0.6610237 0.6610237 0.6610237 0.6610237 0.661024 0.661024 0.661024 0.6610227 0.6610220462 0.6620220462 0.6620220462	sq. miles to sq.	2.58999
cu. inches to litres cu. feet / min to litres / min imperial gallons to litres ounces to grams pounds to grams pounds to kilograms tons to kilograms to entimetres to inches tons tons tons tons tons tons tons tons	kilometres acres to hectares	0.404678
cu. feet / min to litres / min imperial gallons to litres ounces to grams pounds to grams pounds to kilograms tons tons tons tons tons tons tons tons	cu. inches to cu. centimetres	16.3871
imperial gallons to litres 4.546 ounces to grams 28.3495 pounds to grams 453.592 pounds to kilograms 0.4536 tons to kilograms 1016.05 centimetres to inches 0.393701 metres to feet 3.2808 metres to yards 1.09361 kilometres to miles 0.621371 sq. centimetres to sq. inches 0.155 sq. feet to sq. metres 0.092903 sq. kilometres to sq. miles 0.386103 hectares to acres 2.47101 cu. centimetres to cu. inches 0.0610237 cu. metres to cu. feet 35.3147 litres to cu. inches 61.024 litres to imperial gallons 0.219969 grams to ounces 0.035274 grams to pounds 0.00220462 kilograms to pounds 2.20462	cu. inches to litres	0.016387
ounces to grams 28.3495 pounds to grams 453.592 pounds to kilograms 0.4536 tons to kilograms 1016.05 centimetres to inches 0.393701 metres to feet 3.2808 metres to yards 1.09361 kilometres to miles 0.621371 sq. centimetres to sq. inches 0.155 sq. feet to sq. metres 0.092903 sq. kilometres to sq. miles 0.386103 hectares to acres 2.47101 cu. centimetres to cu. inches 0.0610237 cu. metres to cu. feet 35.3147 litres to cu. inches 61.024 litres to imperial gallons 0.219969 grams to ounces 0.035274 grams to pounds 0.00220462 kilograms to pounds 2.20462	cu. feet / min to litres / min	28.3168
pounds to grams 453.592 pounds to kilograms 0.4536 tons to kilograms 1016.05 centimetres to inches 0.393701 metres to feet 3.2808 metres to yards 1.09361 kilometres to miles 0.621371 sq. centimetres to sq. inches 0.155 sq. feet to sq. metres 0.092903 sq. kilometres to sq. miles 0.386103 hectares to acres 2.47101 cu. centimetres to cu. inches 0.0610237 cu. metres to cu. feet 35.3147 litres to cu. inches 61.024 litres / min to cu. feet / min 0.0353 litres to imperial gallons 0.219969 grams to pounds 0.00220462 kilograms to pounds 2.20462	imperial gallons to litres	4.546
pounds to kilograms 0.4536 tons to kilograms 1016.05 centimetres to inches 0.393701 metres to feet 3.2808 metres to yards 1.09361 kilometres to miles 0.621371 sq. centimetres to sq. inches 0.155 sq. feet to sq. metres 0.092903 sq. kilometres to sq. miles 0.386103 hectares to acres 2.47101 cu. centimetres to cu. inches 0.0610237 cu. metres to cu. feet 35.3147 litres to cu. inches 61.024 litres to imperial gallons 0.219969 grams to ounces 0.035274 grams to pounds 0.00220462 kilograms to pounds 2.20462	ounces to grams	28.3495
tons to kilograms centimetres to inches 0.393701 metres to feet 3.2808 metres to yards kilometres to miles sq. centimetres to sq. inches sq. feet to sq. metres sq. kilometres to sq. miles sq. kilometres to sq. miles 0.386103 hectares to acres 2.47101 cu. centimetres to cu. inches cu. metres to cu. feet 35.3147 litres to cu. inches litres / min to cu. feet / min 0.0353 litres to imperial gallons grams to ounces 0.00220462 kilograms to pounds 2.20462	pounds to grams	453.592
centimetres to inches 0.393701 metres to feet 3.2808 metres to yards 1.09361 kilometres to miles 0.621371 sq. centimetres to sq. inches 0.155 sq. feet to sq. metres 0.092903 sq. kilometres to sq. miles 0.386103 hectares to acres 2.47101 cu. centimetres to cu. inches 0.0610237 cu. metres to cu. feet 35.3147 litres to cu. inches 61.024 litres / min to cu. feet / min 0.0353 litres to imperial gallons 0.219969 grams to ounces 0.035274 grams to pounds 0.00220462 kilograms to pounds 2.20462	pounds to kilograms	0.4536
metres to feet 3.2808 metres to yards 1.09361 kilometres to miles 0.621371 sq. centimetres to sq. inches 0.155 sq. feet to sq. metres 0.092903 sq. kilometres to sq. miles 0.386103 hectares to acres 2.47101 cu. centimetres to cu. inches 0.0610237 cu. metres to cu. feet 35.3147 litres to cu. inches 61.024 litres / min to cu. feet / min 0.0353 litres to imperial gallons 0.219969 grams to ounces 0.035274 grams to pounds 0.00220462 kilograms to pounds 2.20462	tons to kilograms	1016.05
metres to yards 1.09361 kilometres to miles 0.621371 sq. centimetres to sq. inches 0.155 sq. feet to sq. metres 0.092903 sq. kilometres to sq. miles 0.386103 hectares to acres 2.47101 cu. centimetres to cu. inches 0.0610237 cu. metres to cu. feet 35.3147 litres to cu. inches 61.024 litres / min to cu. feet / min 0.0353 litres to imperial gallons 0.219969 grams to ounces 0.035274 grams to pounds 0.00220462 kilograms to pounds 2.20462	centimetres to inches	0.393701
kilometres to miles 0.621371 sq. centimetres to sq. inches 0.155 sq. feet to sq. metres 0.092903 sq. kilometres to sq. miles 0.386103 hectares to acres 2.47101 cu. centimetres to cu. inches 0.0610237 cu. metres to cu. feet 35.3147 litres to cu. inches 61.024 litres / min to cu. feet / min 0.0353 litres to imperial gallons 0.219969 grams to ounces 0.035274 grams to pounds 0.00220462 kilograms to pounds 2.20462	metres to feet	3.2808
sq. centimetres to sq. inches 0.155 sq. feet to sq. metres 0.092903 sq. kilometres to sq. miles 0.386103 hectares to acres 2.47101 cu. centimetres to cu. inches 0.0610237 cu. metres to cu. feet 35.3147 litres to cu. inches 61.024 litres / min to cu. feet / min 0.0353 litres to imperial gallons 0.219969 grams to ounces 0.035274 grams to pounds 0.00220462 kilograms to pounds 2.20462	metres to yards	1.09361
sq. feet to sq. metres 0.092903 sq. kilometres to sq. miles 0.386103 hectares to acres 2.47101 cu. centimetres to cu. inches 0.0610237 cu. metres to cu. feet 35.3147 litres to cu. inches 61.024 litres / min to cu. feet / min 0.0353 litres to imperial gallons 0.219969 grams to ounces 0.035274 grams to pounds 0.00220462 kilograms to pounds 2.20462		0.621371
sq. kilometres to sq. miles 0.386103 hectares to acres 2.47101 cu. centimetres to cu. inches 0.0610237 cu. metres to cu. feet 35.3147 litres to cu. inches 61.024 litres / min to cu. feet / min 0.0353 litres to imperial gallons 0.219969 grams to ounces 0.035274 grams to pounds 0.00220462 kilograms to pounds 2.20462	sq. centimetres to sq. inches	0.155
hectares to acres 2.47101 cu. centimetres to cu. inches 0.0610237 cu. metres to cu. feet 35.3147 litres to cu. inches 61.024 litres / min to cu. feet / min 0.0353 litres to imperial gallons 0.219969 grams to ounces 0.035274 grams to pounds 0.00220462 kilograms to pounds 2.20462	sq. feet to sq. metres	0.092903
cu. centimetres to cu. inches 0.0610237 cu. metres to cu. feet 35.3147 litres to cu. inches 61.024 litres / min to cu. feet / min 0.0353 litres to imperial gallons 0.219969 grams to ounces 0.035274 grams to pounds 0.00220462 kilograms to pounds 2.20462	sq. kilometres to sq. miles	
cu. metres to cu. feet 35.3147 litres to cu. inches 61.024 litres / min to cu. feet / min 0.0353 litres to imperial gallons 0.219969 grams to ounces 0.035274 grams to pounds 0.00220462 kilograms to pounds 2.20462	hectares to acres	2
litres to cu. inches 61.024 litres / min to cu. feet / min 0.0353 litres to imperial gallons 0.219969 grams to ounces 0.035274 grams to pounds 0.00220462 kilograms to pounds 2.20462	cu. centimetres to cu. inches	
litres / min to cu. feet / min 0.0353 litres to imperial gallons 0.219969 grams to ounces 0.035274 grams to pounds 0.00220462 kilograms to pounds 2.20462		
litres to imperial gallons 0.219969 grams to ounces 0.035274 grams to pounds 0.00220462 kilograms to pounds 2.20462		
grams to ounces 0.035274 grams to pounds 0.00220462 kilograms to pounds 2.20462	litres / min to cu. feet / min	
grams to pounds 0.00220462 kilograms to pounds 2.20462		
kilograms to pounds 2.20462	•	
3		
kilograms to tons 0.0009842	•	
	kilograms to tons	0.0009842



The UK's Leading Scaffold Board Producer

Caspian Group Ltd

Head Office: Caspian House, East Common Lane, Scunthorpe, North Lincolnshire, DN16 1DE

© 0330 088 1103

www.caspiangroup.co.uk

Scunthorpe HQ

Caspian Group, Caspian House, East Common Lane, Scunthorpe DN16 1DE Tel: 0330 088 1103

Scunthorpe Depot Midland Road, Scunthorpe DN16 1DQ - Tel: 01724 86 50 18

Scunthorpe Depot 63 Grange Lane (N), Scunthorpe DN16 1BN - Tel: 0330 088 1103







